

© 2018

Parker Solar Probe Instruction Manual





Fairing assembly

































Spacecraft Assembly













































































Third Stage
















Cone Connector
































Enjoy!